## **Character Strength Cards**

#### **Directions:**

Print out two copies of the character strength cards. Tape one set around the classroom and keep one set for discussion. Review each strength and description with students. Instruct students that when you say go, they will have 30 seconds to move around the room and find the strength with which they most closely identify. Encourage them to go to the strength they feel and not where their friends go. After students have located their strength discuss why they picked the strength they chose.


#### **Creative**

You are great at thinking of new ways of doing things.

You are good at solving problems.


# **Caring**

You are kind to others and go out of your way to help them.



#### **Humorous**

You like to laugh and make others laugh.



## **Generous**


You like to share and give to others.



#### **Brave**

You are strong and courageous.

You deal with challenges and take on difficult problems.




## **Curious**

You are interested and curious about learning new things.




### **Honest**

You are honest. You speak the truth.



## **Determined**

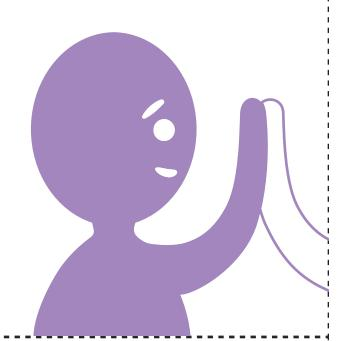
You never stop trying.
You always stick with it.



# **Cooperative**


You are cooperative and work well with others.

You enjoy teamwork.



# **Hard Working**

You give your best effort and work hard at everything you do.



# **Dependable**

You are dependable and can be trusted.

Others can count on you.

